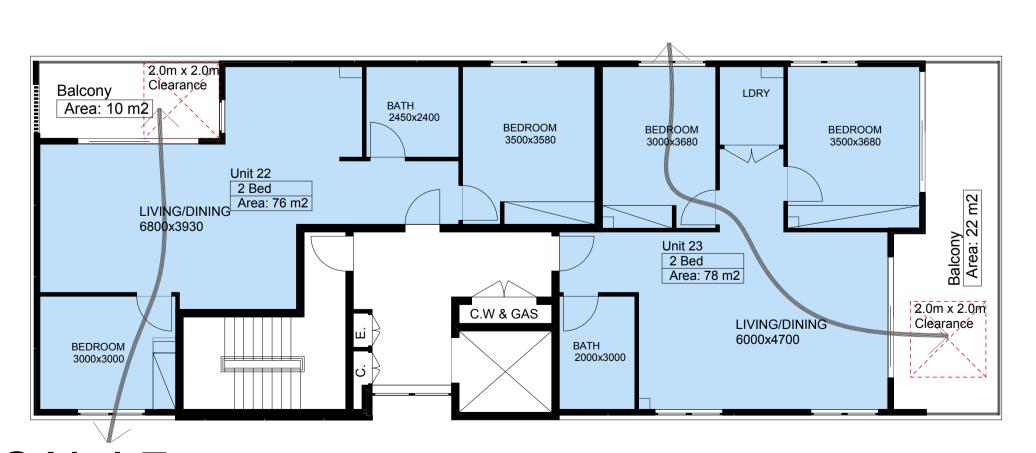


TYPICAL L4 - L6 x3 Units x 3 Levels Total 9 Unit

x4 Units x 3 Levels

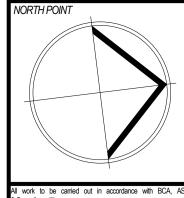
Total 9 Unit



TYPICAL L7 x2 Units x 1 Level Total 2 Unit

> CROSS VENT REQUIRED - 60% CROSS VENT PROVIDED - 100%

designed + drawn:
M.Trinh & P.Revollar
Issue/Stage:
DA - ISSUE A
paper/scale:
A2/1:100
date:
10/12/2020
job #:
28705 | dwg #:




All work to be carried out in accordance with BCA, AS & Council conditions.

& Council conditions:

Copyright The concepts & information contained in these drawings are the copyright of Idraft Group Pty Ltd. Use or duplication in part or in full without writter permission of Idraft Group Pty Ltd constitutes an infringement of copyright. Do not scale of architectural drawings. These notes must be read in conjunction with colours selection for additional details on appliances, PC items & shower sizes shown on plan are inside hob dimensions shower screens to be fitted on inside of hob bulkheads may be required to con inside of hob bulkheads may be required to be determined on site. Use figured dimensions ONLY, do not scale. Finished ground levels shown on plans are subject to site conditions, all calculated dimensions are subject to site measure during construction & no allowance has been made for shrinkage or milling position of electrical meter to be determined on site in accordance to the turret position front garden tap or meter.

Energy Smart Design: AAA rated water conservation devices include rainwater tanks shower heads, water tap flow regulators, dual flush toilets & cistems & complaint hot water systems with mininiumum green house score of 3.5 stars are to be used in this development. All occupants are encouraged to use AAA rated dish washing machines with front loading that proposed to the stars are continued in the development.

NOTES



construction of a eight

(8) storey Residential development containing 23 units under ARHSEPP

→ Hume Community

drawing title:
Cross Ventilation
Diagrams

Housing